THE MEDIATING EFFECT OF TAX FAIRNESS ON THE RELATIONSHIP BETWEEN KNOWLEDGE, COMPLEXITY AND VOLUNTARY TAX COMPLIANCE

Anna Azriati Che Azmi, Suria Zainuddin, Mohd Zulkhairi Mustapha & Yusni Nawi

Abstract

This study aims to examine the mediating role of tax fairness on the relationship between tax knowledge, tax complexity, and voluntary tax compliance. Based on 200 samples of taxpayers, it is found that tax knowledge increases tax fairness perceptions, which, consequently, increases tax compliance behaviour. Similarly, tax fairness perceptions do not reduce the tax compliance directly, but indirectly through the role of tax fairness perceptions. This implies that tax authorities should not only focus on introducing or developing tax rules that are fair to the taxpayers but be able to communicate the rationale of a tax rule in the context of how it permeates fairness into the tax system for certain classes of taxpayers. Our study found that, in situations where tax simplification is not possible, this form of information dissemination could lead to better compliance among taxpayers.

Keywords: Tax Compliance, Knowledge, Fairness, Complexity

JEL Classification: H260

1. Introduction

In the simplest terms, tax compliance is defined as the most neutral term to describe taxpayers' willingness to pay their taxes (Kirchler, 2007). Palil (2010) further refined the definition of tax compliance as taxpayers' willingness to comply with tax laws, declare the correct income, claim the correct deductions, relief, and rebates, and pay all taxes on time. The compliance behaviour of taxpayers is influenced by not only their knowledge of the tax procedures and processes but also by how complex they perceive the existing tax system. Various studies have suggested that perceptions of tax fairness, complexity and tax knowledge influence compliance among taxpayers (Gilligan and Richardson, 2005; Loo et al., 2009a; Porcano, 1984; Spicer and Becker, 1980).

Corresponding author: *Anna Azriati Che Azmi* is an Associate Professor at the Department of Accounting, Faculty of Business and Accountancy, University of Malaya. Email: annaazriati@um.edu.my.

Suria Zainuddin is a Senior Lecturer at the Department of Accounting, Faculty of Business and Accountancy, University of Malaya. Email: suriaz@um.edu.my.

Mohd Zulkhairi Mustapha is a Senior Lecturer at the Department of Accounting, Faculty of Business and Accountancy, University of Malaya. Email: zulkhairi@um.edu.my.

Yusni Nawi is an officer at the Inland Revenue Board of Malaysia. Email: yusni@hasil.gov.my.

However, there is a paucity of research that examines the interaction between these three important factors (i.e. tax knowledge, fairness perceptions and complexity perceptions) in fostering voluntary tax compliance. Thus, the main objective of this study is to expand the knowledge concerning the mediating effect of tax fairness in the relationship between (i) knowledge and voluntary tax compliance, and (ii) complexity and voluntary tax compliance. The results of this study will assist policy makers, such as the Inland Revenue Board, to improve compliance among taxpayers by utilising tax fairness perceptions to improve the knowledge of taxpayers and reduce the perceptions of complexity that exist in a tax system.

This paper is structured as follows. The next section presents the current level of voluntary tax compliance in Malaysia, and this is followed by the literature review and hypotheses development section of this study. Next, the research design and methodology section of the study is presented. The final section presents the discussion and conclusion of the study.

1.1. Background on voluntary compliance in Malaysia

In Malaysia, voluntary tax compliance was implemented with the introduction of the Self-Assessment System (SAS). Under the SAS, the burden of complying with income tax is shifted to taxpayers. Taxpayers are required to compute their own tax liability and submit the form within the stipulated time to the Inland Revenue Board of Malaysia (IRBM). The IRBM is a government body that is responsible for income tax collection. The SAS requires taxpayers to be wellversed with the existing tax laws and provisions, since they are subjected to penalties if non-compliance is found through tax audits and investigations. The dissemination of updated information and guidelines is important under the SAS so that taxpayers are able to calculate their income tax accurately. In 2013 alone, twelve public rulings and six technical guides were issued by the IRBM. Given the frequency and the number of changes made or new information introduced to the existing tax law and regulations in Malaysia, it is very pertinent that this up to date information is communicated to the taxpayers. The dynamic nature of tax law and regulations is one of the causes of the increased perception of complexity among taxpayers.

2. Literature Review and Hypotheses Development

Tax knowledge has been identified as one of the most important elements in compliance behaviour (Eriksen and Fallan, 1996; Kasipillai et al., 2003; Palil, 2010). Palil (2010) divided tax knowledge into seven categories: i) knowledge about taxpayers' general responsibilities and rights; ii) employment income; iii) dividend and interest income; iv) personal reliefs; v) child reliefs; vi) rebates; and vii) awareness of offences and penalties. Song and Yarbrough (1978) also found that taxpayers practice high ethical behaviour when they possess higher tax knowledge. Thus, based on these findings in the literature, we hypothesise the following.

H1: Tax knowledge has a positive effect on tax compliance behaviour.

Another possible factor in fostering better tax compliance is reducing tax complexities. Tax complexities could exist in many forms: uncertainties of tax law, complex tax computation, frequent amendments to tax law, excess detail in the law, excessive burden of recordkeeping, confusing formats and instructions in tax returns, and cost incurred by taxpayers in seeking professional advice (Katz and Ott, 2011; McKerchar, 2007). Consistent findings were established in the literature where tax complexity was one of the significant contributing factors that lead towards non-compliance among taxpayers (e.g. Evans, 2012; Hanefah, 1996; Saad, 2014; Sapiei et al., 2014). Evans (2012); Mohd Hanefah (1996) found that complexity in the tax system can escalate intentional and unintentional tax non-compliance. However, Katz and Ott (2011) found that taxpayers with a complex business situation will tend to support tax simplification proposals compared to those with simpler tax situations. The following hypothesis was developed based on the discussion above.

H2: Tax complexity perceptions have a negative effect on tax compliance behaviour.

Saad (2010, p. 35) found that fairness is multidimensional. In her study, there are seven dimensions of fairness: general fairness, exchange fairness, horizontal fairness, vertical fairness, retributive fairness, personal fairness and administrative fairness. Several studies (e.g. Fallan, 1999; Schisler, 1995; Wartick, 1994) have highlighted the relationship between tax knowledge and tax fairness. Wartick (1994) found that tax knowledge was able to improve the fairness perceptions of a tax law change that resulted in increased taxes. Fallan (1999) concluded that those taxpayers who possessed a good knowledge of tax will have a higher fairness perception compared with those who are not very knowledgeable about tax. Schisler (1995) indicated that an increase in tax knowledge strengthens the taxpayers' perceptions about the fairness of the income tax system. Good perceptions of fairness and less complexity are two desirable features of a tax system (McKerchar, 2002). These two perceptions are related, as a tax situation perceived as complex will, in turn, influence a negative perception of tax fairness (Bobek and Hatfield, 2001). The following hypotheses were developed based on the discussion above.

H3: Tax knowledge has a positive effect on tax fairness perceptions H4: Tax complexity perceptions have a negative effect on tax fairness perceptions

Justice or equality is an important element in fostering tax compliance. Equality is a category of allocation that emphasises a two-way exchange of mutual benefits between two parties (Cook and Hegtvedt, 1983). Individual preferences and the achievement of certain goals shape the fairness perceptions

in these exchanges (Cook and Hegtvedt, 1983, p. 221). Tax fairness is essential in order to obtain a higher degree of voluntary tax compliance (Gilligan & Richardson, 2005; Saad, 2010). Individual preferences, such as gender and ethnicity, have been found to not only influence compliance attitudes (Hasseldine and Hite, 2003; Kasipillai and Abdul-Jabbar, 2006), but also to have an impact on equality perceptions (Fallan, 1999). Thus, the following hypothesis was developed.

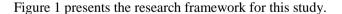
H5: Tax fairness perceptions have a positive effect on tax compliance behaviour

2.1. The mediating role of fairness

The discussion above illustrates the important role of tax fairness in fostering compliance. Loo et al. (2009a) found that even taxpayers with high knowledge in taxation may comply negatively with tax regulations because of their fairness perceptions towards the tax system and tax officers. In other words, their attitude and perception will influence their compliance behaviour. Fairness perceptions have the potential to mediate tax complexity perceptions. Several studies (Porcano, 1984; Spicer & Becker, 1980) have argued that this is possible. Among the factors that contribute to high levels of compliance behaviour are when taxpayers considered the tax law to be fair and low in complexity (Porcano, 1984; Spicer & Becker, 1980). According to Katz and Ott (2011), taxpayers will not complain if they have to face a complex tax system as long as it is useful to them; this study suggests that tax fairness might be a mediator in tax complex situations. In H6 and H7, this study posits that fairness has the following mediator properties.

H6. Tax fairness perceptions mediate the relationship of tax knowledge and tax compliance behaviour.

H7. Tax fairness perceptions mediate the relationship of tax complexity perceptions and tax compliance behaviour.



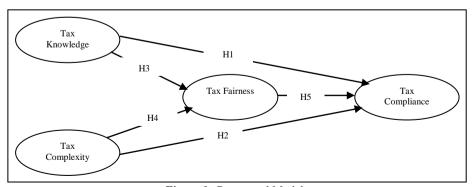


Figure 1: Conceptual Model

3. Methodology

Due to the unavailability of the taxpaver list in Malaysia, it is not possible to do probability sampling (Islam et al., 2015). Hence, we adopted the selective sampling method. A total of 200 questionnaires were distributed among taxpayers who visited the Inland Revenue board (IRB) branch for assistance and individuals working at the executive and managerial level from various industries who are studying an MBA course part-time at the University of Malaya and University Putra Malaysia. Thus, respondents are independent of each other. The diversity of respondents that visit the IRB branch and part-time MBA students are described in the demographic profile of the respondents. Selective sampling was adopted to ensure that all respondents were taxpavers and to receive a high response rate. All the questionnaires were returned (i.e. 100% response rate). The questionnaire is divided into four sections: tax knowledge, tax complexity perceptions, tax fairness perceptions, and compliance behaviours. There are 25 questions in total: six questions for tax knowledge, six questions for tax complexity, eight questions for fairness perception and five questions for compliance behaviour. All the items in the questionnaire use a seven-point Likert scale, ranging from "strongly disagree" to "strongly agree". The measurement for each variable is adopted from Saad (2010) and Palil (2010); please see Table 1 for details of the questionnaire items. The Partial Least Squares (PLS) approach is used to test the research model and hypotheses, which is an exploratory study. SmartPLS software is used for this study.

Table 1: Initial Questionnaire Items

Table 1: Illinai Que	estionnaire items		
Item		Variable	Source
Introduction of e-filing	Know1		
Knowledge about tax evasion	Know2	Tax	Saad (2010)
Taxable income	Know3	Knowledge	
Income Tax Act	Know4		
Deductible expenses	Know5		
Allowable expenses	Know6		
Tax regulations	Complex1		
Tax publications	Complex2	Tax	Saad (2010)
Tax return form	Complex3	Complexity	and
Maintain relevant records	Complex4		Palil (2005)
Rules on individual income tax	Complex5		
Assistance in tax matters	Complex6		
Fair share of tax burden (individual)	Fair1		
Fair share of tax burden (others)	Fair2	Fairness	Saad (2010)
Similar tax burden	Fair3	Perception	
Higher tax rates for high income	Fair4		
Low income receives more benefits	Fair5		
Low income taxed at lower rates	Fair6		
Punishment depends on degree of non-compliance	Fair7		
Penalty on unpaid tax	Fair8		
Income reported	Comply1		
Income not reported	Comply2	Compliance	Saad (2010)
Feeling of guilt	Comply3	Behaviour	
Financially beneficial	Comply4		
Skill to omit income declaration	Comply5		

4. Results and Discussions

Table 2 shows the demographic profile of the respondents involved in the research. The number of female respondents (59 per cent) is higher compared to male respondents, who comprise only 41 per cent. The age group of most respondents is within the range of 30-39 (51.5 per cent), followed by the age group of 20-29 (30.5 per cent). The highest educational qualification for most of the respondents (62.5 per cent) is a bachelor degree.

Table 2: Demographic Profile of Respondents

Demographic	Item	Number of Respondents	Percentage (%)
Gender	Male	82	41
Gender	Female	118	59
	Below 20	-	-
	20-29	61	30.5
A	30-39	103	51.5
Age	40-49	22	11.0
	50-59	14	7.0
	60 and above	-	-
	High school/foundation	33	16.5
Education Level	Bachelor Degree	125	62.5
	Master Level	42	21.0

The means and descriptive statistics for all the study variables are presented in Table 3. The tax knowledge variable scored the highest mean, followed by tax fairness perceptions, while tax complexity perceived by individual taxpayer received the lowest score.

Table 3: Descriptive Statistics

V. 11				
Variable	Mean	Standard Deviation		
Tax Knowledge	5.11	0.816		
Tax Complexity	3.76	0.916		
Tax Fairness	5.03	0.787		
Tax Compliance	4.19	0.806		

As indicated earlier, the Partial Least Squares (PLS) approach is used to test the research model and hypotheses. This involves two steps of evaluation: the measurement model and the structural model. The measurement model is evaluated based on the internal consistency and reliability, convergent validity and discriminant validity. The structural model is assessed based on the path coefficients represented by standardized betas.

4.1. Measurement model

Table 4 presents the initial loading of individual items on their respective constructs. The loadings assess the reliability of the items and indicate that significant variance is shared between each item and the construct. Following Hulland and Business (1999), items with loadings of at least 0.5 are retained in the construct and items that are loaded less than 0.5 are dropped from the analysis. Table 4 shows that the final loadings on the respective constructs are above 0.5.

Table 4: Initial Factor Loadings

	Complexity	Compliance	Fairness	Knowledge
Complex1	0.834	-0.282	-0.472	-0.225
Complex2	0.295	-0.073	-0.076	0.040
Complex3	0.706	-0.272	-0.302	-0.145
Complex4	0.342	-0.160	-0.109	0.067
Complex5	0.810	-0.214	-0.525	-0.325
Complex6	0.447	-0.083	-0.040	0.052
Comply1	-0.175	0.823	0.238	0.167
Comply2	-0.260	0.782	0.176	0.118
Comply3	-0.316	0.847	0.381	0.160
Comply4	0.129	-0.396	-0.035	0.084
Comply5	0.075	-0.160	-0.151	-0.079
Fair1	-0.395	0.269	0.766	0.323
Fair2	-0.395	0.345	0.668	0.188
Fair3	-0.213	0.234	0.569	0.174
Fair4	-0.135	-0.048	0.394	0.079
Fair5	-0.040	0.037	0.272	0.107
Fair6	0.006	0.040	0.199	0.134
Fair7	-0.152	0.035	0.377	0.242
Fair8	-0.467	0.215	0.697	0.378
Know1	-0.288	0.154	0.269	0.668
Know2	-0.251	0.182	0.235	0.682
Know3	-0.184	0.061	0.289	0.702
Know4	-0.221	0.142	0.274	0.723
Know5	-0.127	-0.045	-0.189	-0.277
Know6	-0.133	0.059	-0.181	-0.247

Table 5: Final Factor Loadings

	Complexity	Compliance	Fairness	Knowledge
Complex1	0.844	-0.268	-0.482	-0.269
Complex3	0.723	-0.271	-0.310	-0.185
Complex5	0.831	-0.189	-0.531	-0.328
Comply1	-0.159	0.838	0.261	0.170
Comply2	-0.241	0.792	0.201	0.158
Comply3	-0.310	0.862	0.407	0.165
Fair1	-0.390	0.268	0.778	0.299
Fair2	-0.410	0.330	0.723	0.143
Fair3	-0.230	0.231	0.587	0.092
Fair8	-0.485	0.211	0.687	0.351
Know1	-0.303	0.157	0.203	0.682
Know2	-0.241	0.184	0.205	0.747
Know3	-0.205	0.083	0.302	0.729
Know4	-0.233	0.158	0.263	0.759

Another way of examining internal consistency and reliability is to evaluate the composite reliability and Cronbach alpha of the constructs. Both coefficients should be more than 0.7 to be regarded as having satisfactory reliability, otherwise, if they are below 0.6, the latent variable lacks reliability (Fornell & Larcker, 1981; Nunnally, 1978). Table 6 shows that the composite reliability and Cronbach alpha of the constructs meet the requirements.

Table 6: Reliability, Average Variance Extracted (AVE) And Correlations

	AVE	Composite	Cronbach		Correlat	ions	
		Reliability	Alpha	Complexity	Compliance	Fairness	Knowledge
Complexity	0.642	0.843	0.722	0.801			
Compliance	0.691	0.870	0.787	-0.297	0.831		
Fairness	0.486	0.789	0.651	-0.563	0.372	0.697	
Knowledge	0.533	0.820	0.708	-0.333	0.197	0.337	0.730

Note: Diagonal elements are the square root of the AVE (in bold)

Convergent validity is assessed by examining the average variance extracted (AVE). As a rule of thumb, a value of 0.5 or more signifies the adequacy of the convergent validity (Fornell & Larcker, 1981). The constructs in this study show that the values of the AVE are above or close to 0.5, thus fulfilling the requirement (Table 6). To assess discriminant validity, the loading of each item on its respective construct should be more than the loading of the same item on different constructs; as portrayed in Table 6. Another technique to assess discriminant validity is to examine the square roots of the AVE, which should be greater than the correlations among the different constructs. As shown in Table 6, all the constructs are verified successfully.

4.2. Structural model

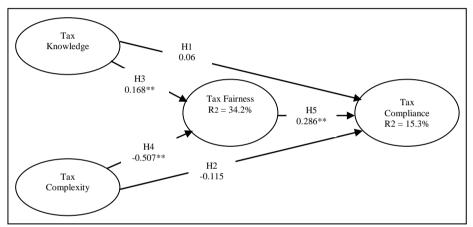


Figure 2: Path Coefficients of the Conceptual Model

A bootstrapping procedure was used to assess the structural model and the hypotheses by reviewing the path coefficients and the level of significance computed by PLS. As shown in Figure 2, no direct relationship is observed between tax knowledge and tax compliance, with the path coefficient (β) of 0.062 (p > .01) (H1). However, a significant positive relationship is found in the relationship between tax knowledge and tax fairness ($\beta = 0.168$, p < 0.01). This indicates that the tax knowledge owned by the taxpayer does not directly guarantee tax compliance, which is consistent with the findings of Loo et al. (2009a), whereby, an increase in tax knowledge may not lead to better compliance. Nevertheless, tax knowledge leads to tax fairness perceptions (H3).

The negative effect of the tax complexity perceptions by individual taxpayers on compliance behaviour (H2) is not significant (β = -0.115, p > .01), which signifies that the tax complexity perceptions by individual taxpayers does not significantly reduce the compliance with tax. However, for the relationship between tax complexity and tax fairness perceptions, the results indicate otherwise. There is a significant negative relationship portrayed (β = -0.507, p < .01), which indicates that the more the taxpayer perceives the tax as complex, the

more it reduces the tax fairness perceptions of the taxpayer (H4). A significant relationship also exists in the relationship between tax fairness perceptions and tax compliance, but in a positive direction ($\beta = 0.286$, p < .01). This shows that tax fairness perceptions significantly increase the tax compliance behaviour of the taxpayer (H5). The results show that 34.2 per cent of the variance in tax fairness is explained by tax knowledge and tax complexity. The percentage of variance explained by tax compliance is 15.3 per cent.

Table 7: Direct, Indirect and Total Effects of Path Coefficients

Independent Variable	Dependent Variable	Direct Effects	Indirect Effects	Total Effects
Tax Knowledge	Tax Compliance	0.062	0.048	0.110
Tax Knowledge	Tax Fairness	0.168	-	0.168
Tax Complexity	Tax Compliance	-0.115	-0.145	-0.260
Tax Complexity	Tax Fairness	-0.507	-	-0.507
Tax Fairness	Tax Compliance	0.286	-	0.286

To analyse the mediating role played by tax fairness perceptions: the direct, indirect and total effects of the path coefficients, as computed by PLS, need to be examined. Table 7 shows the details of the direct, indirect and total effects of the path coefficients as computed by PLS. This indicates that, in the relationship between tax knowledge and tax compliance behaviour, the indirect effect is 0.048, which is less than the direct effect of 0.062. This means that the direct effect of tax knowledge on tax compliance is more than its indirect effect. To further determine whether the relationship has any significant indirect effect, according to Bartol (1983) and Pedhazur (1982), if the absolute amount of the indirect effect is more than 0.05, the effect may be significant. Based on Table 6, the relationship between tax knowledge and tax compliance is mediated by tax fairness perceptions (since the effect is close to 0.05); hence, H6 is supported. Regarding the relationship between tax complexity and tax compliance, the absolute amount of the indirect effect is 0.145 (-0.507 x 0.286). Since the effect is more than 0.05, it can be suggested that the relationship is mediated by tax fairness perceptions (Bartol, 1983; Pedhazur, 1982); thus, H7 is supported.

Table 8 summarises our findings. Overall, consistent with our expectations, in the existence of tax fairness perceptions, there is no direct relationship between tax knowledge and tax compliance. This means that tax knowledge increases tax fairness perceptions, which, consequently, increases the tax compliance behaviour. Similarly, tax fairness perceptions also mediate the relationship between tax complexity and tax compliance. It is suggested that tax complexity perceptions do not decrease the compliance of tax directly, but indirectly through the role of tax fairness perceptions. The lesser the perception that the tax is complex, the higher the fairness perceptions. It is important to note here that the mediating role played by tax fairness perceptions is more significant in the relationship between tax complexity and tax compliance, than in the relationship between tax knowledge and tax compliance.

Table 8: Summary of findings from our model

Relationships	Findings
H1: Tax knowledge has a positive effect on tax compliance behaviour.	Not supported
H2: Tax complexity perceptions have a negative effect on tax compliance behaviour.	Not supported
H3: Tax knowledge has a positive effect on tax fairness perceptions	Supported
H4: Tax complexity perceptions have a negative effect on tax fairness perception	Supported
H5: Tax fairness perceptions have a positive effect on tax compliance behaviour	Supported
H6: Tax fairness perceptions mediate the relationship of tax knowledge with tax compliance behaviour	Supported
H7: Tax fairness perceptions mediate the relationship of tax complexity perceptions with	Supported

5. Conclusions

Our results show that tax knowledge and tax complexity do not directly influence voluntary tax compliance. This result contradicts a number of earlier studies, such as Eriksen & Fallan (1996); Kasipillai et al. (2003); and Palil (2010). Our findings also show that tax fairness not only mediates the relationship between (i) tax knowledge and tax compliance, and (ii) tax complexity perceptions and tax compliance but it is also a better mediator in situation (ii) than (i). This suggests that tax fairness perceptions is a crucial factor in fostering better voluntary compliance among tax payers in situations that are complex. Our study supports the suggestion by studies, such as Loo et al. (2009a), Porcano (1984), and Spicer and Becker (1980), that tax fairness could play a mediating role between tax knowledge and complexity with tax compliance.

This has important policy implications for tax policy makers. Tax authorities should focus on introducing or developing tax rules that are fair to the taxpayers. In situations whereby tax simplification is not possible, tax authorities should position the rationale of a tax rule in the context of how fairness permeates into the tax system for certain classes of taxpayers. Tax authorities could also utilize the dissemination of tax knowledge to not only foster better compliance, but, most importantly, to educate taxpayers on the fairness of certain tax rules.

The limitation of this study is that tax fairness is not analysed based on several dimensions but is analysed as one concept. Various studies (e.g. Azmi & Perumal, 2008; Gilligan & Richardson, 2005; Saad, 2010) have examined the effect of different tax fairness dimensions on voluntary tax compliance. Future research could measure the mediating effect of these different tax fairness dimensions, such as distributive and procedural fairness, in complex tax situations and among knowledgeable taxpayers. This could assist the tax authorities in tailoring certain tax rules to address certain tax fairness dimensions.

References

- Alm. (1991). A Perspective on the Experimental Analysis of Taxpayer Reporting. *The Accounting Review*, 66(3), 577-593.
- Azmi, & Perumal. (2008). Tax fairness dimensions in an Asian context: The Malaysian perspective. *International Review of Business Research Papers*, 4(5), 11-19.
- Bartol. (1983). Turnover among DP personnel: a casual analysis. *Communications of the ACM*, 26(10), 807-811.
- Bobek, & Hatfield. (2001). The effect of policy objectives, complexity, and self-interest on individuals' comparative fairness judgments of a flat tax *Advances in Taxation* (pp. 1-25): Emerald Group Publishing Limited.
- Cook, & Hegtvedt. (1983). Distributive justice, equity, and equality. *Annual review of sociology*, 217-241.
- Eriksen, & Fallan. (1996). Tax knowledge and attitudes towards taxation; A report on a quasi-experiment. *Journal of economic psychology*, 17(3), 387-402.
- Evans. (2012). Tax Governance Issues: Managing System Complexity. *Economic Papers: A journal of applied economics and policy, 31*(1), 30-35.
- Fallan. (1999). Gender, exposure to tax knowledge, and attitudes towards taxation; an experimental approach. *Journal of Business Ethics*, 18(2), 173-184.
- Fornell, & Larcker. (1981). Evaluating structural equation models with unobservable variables and measurement error. *Journal of marketing research*, 39-50.
- Gilligan, & Richardson. (2005). Perceptions of tax fairness and tax compliance in Australia and Hong Kong-a preliminary study. *Journal of financial crime*, 12(4), 331-343.
- Hanefah. (1996). An Evaluation of the Malaysian Tax Administrative System and Taxpayers Perceptions Towards Assessment Systems, Tax Law Fairness and Tax Law Complexity. Universiti Utara Malaysia.
- Hasseldine, & Hite. (2003). Framing, gender and tax compliance. *Journal of economic psychology*, 24(4), 517-533.
- Hulland, & Business. (1999). Use of partial least squares (PLS) in strategic management research: A review of four recent studies. *Strategic management journal*, 20(2), 195-204.
- Islam, Yusuf, & Bhuiyan. (2015). Taxpayers' Satisfaction in Using E—Fih 'ng System in Malaysia: Demographic Perspective. *The Social Sciences*, 10(2), 160-165.
- Kasipillai, & Abdul-Jabbar. (2006). Gender and ethnicity differences in tax compliance. *Asian Academy of Management Journal*, 11(2), 73-88.
- Kasipillai, Aripin, & Afza. (2003). The Influence of Education on Tax Avoidance and Tax Evasion. *eJournal of Tax Research*, 1(2), 134-146.

- Katz, & Ott. (2011). If we could choose the way we pay: The impact of decision complexity on tax scheme preference. *Journal of Applied Business Research (JABR)*, 22(3).
- Kirchler. (2007). *The economic psychology of tax behaviour*: Cambridge University Press.
- Loo, Mckerchar, & Hansford. (2009a). Understanding the compliance behaviour of Malaysian individual taxpayers using a mixed method approach. *Journal of the Australasian Tax Teachers Association*, 4(1), 181-202.
- Loo, Mckerchar, & Hansford. (2009b). Understanding The Compliance Behaviour Of Malaysian Individual Taxpayers Using A Mixed Method Approach. *Journal of the Australasian Tax Teachers Association*, 4(1).
- McKerchar. (2002). The Effects of Complexity on Unintentional Noncompliance for Personal Taxpayers in Australia. *Austl. Tax F.*, 17, 3.
- McKerchar. (2007). Tax complexity and its impact on tax compliance and tax administration in Australia. Paper presented at the 2007 IRS Research Conference.
- Mohd Hanefah. (1996). An evaluation of the malaysian tax administrative system, and taxpayers' perceptions towards assessment systems, tax law fairness, and tax law complexity. (Doctor of Philosophy), Universiti Utara Malaysia, Kedah, Malaysia.
- Nunnally. (1978). C.(1978). Psychometric theory: New York: McGraw-Hill.
- Palil. (2005). Taxpayers knowledge: A descriptive evidence on demographic factors in Malaysia. *Jurnal Akuntansi dan Keuangan*, 7(1), pp. 11-21.
- Palil. (2010). Tax knowledge and tax compliance determinants in self assessment system in Malaysia. University of Birmingham.
- Pedhazur. (1982). Multiple regression in behavioral research: Explanation and prediction. *New York: Holt, Rinehart and Winston*.
- Porcano. (1984). Distributive justice and tax policy. *Accounting Review*, 619-636.
- Saad. (2010). Fairness Perceptions and Compliance Behaviour: The Case of Salaried Taxpayers in Malaysia after Implementation of the Self-Assessment System. *eJournal of Tax Research*, 8(1), 32.
- Saad. (2014). Tax knowledge, tax complexity and tax compliance: Taxpayers' view. *Procedia-Social and Behavioral Sciences*, 109, 1069-1075.
- Sapiei, Kasipilai, & Eze. (2014). Determinants of tax compliance behaviour of corporate taxpayers in Malaysia. *eJournal of Tax Research*, 12(2), 383.
- Schisler. (1995). Equity, aggressiveness, consensus: A comparison of taxpayers and tax preparers. *Accounting Horizons*, *9*(4), 76.
- Song, & Yarbrough. (1978). Tax ethics and taxpayer attitudes: A survey. *Public administration review*, 442-452.
- Spicer, & Becker. (1980). Fiscal inequity and tax evasion: An experimental approach. *National Tax Journal*, 171-175.
- Wartick. (1994). Legislative justification and the perceived fairness of tax law changes: A referent cognitions theory approach. *The Journal of the American Taxation Association*, 16(2), 106.